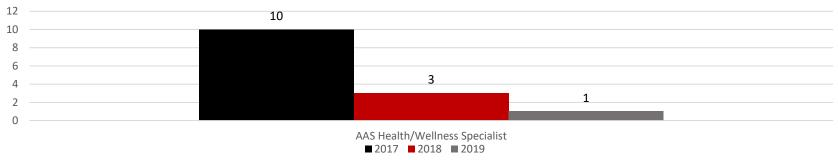

Program Comparison Report: Health Programs



Program Enrollment Trends - The unduplicated number of students who selected the program code in Banner.

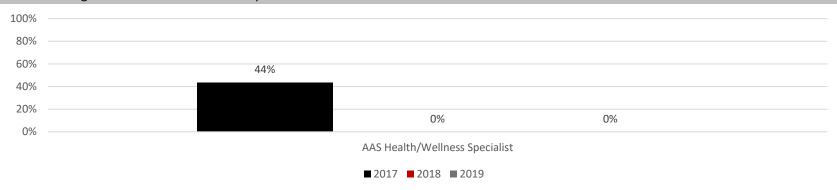




Program Comparison Report: Health Programs



Fall-to-Spring Retention Rates - The % of students enrolled in fall semester who continued to be enrolled in spring semester. Excludes students who graduated at the end of the specified fall term.



Percentage of Degrees/Certificates Earned within 3 years



Average Terms to Degree/Certificate - Includes summer terms; excludes enrollments during high school.



NOTE: All data are aggregated by fiscal year (summer term is included with the following fall and spring terms). Includes only for-credit enrollments.