

### ADDENDUM 2

### PROJECT: 08-22-002 Data Cooling System Bid BID / TIME DUE: September 15, 2022 at 2:00 p.m. SEPTEMBER 22, 2022 AT 2:00 P.M.

Bidder must acknowledge receipt of this addendum.

### **CHANGES/CLARIFICATIONS**

Waubonsee Community College has recently confirmed that one of the three accepted brands (Data Aire) is closing its doors at the end of the 2022 year. This manufacturer is DELETED from the acceptable brand list and will be rejected from any future bids.

We have also determined that the brands Liebert and Stulz may be on delays unacceptable to the college's mission to replace a failing cooling system within an appropriate schedule.

Timeliness is of the essence. In an effort to include another option of equal or greater specification, Waubonsee Community College has approved the brand ClimateWorx. Liebert and Stulz remain acceptable brands, however please add ClimateWorx as an approved manufacturer for this project. In light of these circumstances, Waubonsee Community College invites our bidding contractors to provide an alternative manufacturer/product matching or exceeding the specifications required in the bid manual. This will be provided as an OPTION in addition to the bid on any of the other three approved brands.

The required specifications would still stand (Cold weather performance with dehumidification, water level alarming and all listed advance notification alarms). It will need to have the ability to interface into our Johnson Control system (Bacnet) to provide remote monitoring and alarm notification.

Bidders may provide a Bid for Liebert, Stulz, and/or ClimateWorx-provide approximate equipment availability date with bid.

- 1. Bidders may provide a Bid for alternate equipment of equal or greater specification (Comparable to Liebert/ Stulz/ ClimatWorx)- provide a specification sheet-approximate equipment availability date.
  - a. Alternate Bids shall be placed in a separate, sealed envelope, labeled clearly as ALTERNATE BID and include all bid pages as identified in the Bid package.

### **QUESTIONS**

- 2. There was no tag on the unit on the roof in order for us to get information on replacement. Can someone please provide that info so we can quote?
  - a. See information provided on the following pages.

### This addendum does change the bid due date or time.

END OF DOCUMENT

**Sugar Grove** Rt. 47 at Waubonsee Drive Sugar Grove, IL 60554-9454 (630) 466-7900 **Aurora Downtown** 18 S. River St. Aurora, IL 60506-4131 (630) 801-7900

Aurora Fox Valley 2060 Ogden Ave. Aurora, IL 60504-7222 (630) 585-7900 **Plano** 100 Waubonsee Drive Plano, IL 60545-2276 (630) 552-7900

www.waubonsee.edu

# Liebert

World Headquarters

Liebert Corporation 1050 Dearborn Drive, P.O. Box 29186 Columbus, Ohio 43229 Telephone: 614-888-0246 Facsimile: 614-841-6973

Europe Headquarters

Liebert Europe Via Leonardo Da Vinci 8 Zona Industriale Tognana 35028 Piove Di Sacco Italy Telephone: 39-049-9719-111 Facsimile: 39-049-5841-257

Hong Kong Headquarters

Liebert Hong Kong 23/F Allied Kajima Bldg. 138 Gloucester Road Wanchai Hong Kong Telephone: 852-2-572-2201 Facsimile: 852-2-831-0114

# SMALL SYSTEMS 50&60 HZ Mini – Mate 2 SPLIT SYSTEM 3 Ton

Job Name	WAUBONSEE COLLEGE - HENNING
Model	MMD36E-P00D0 & PFH037A-YL3
Quantity	One (1) System
Date	
Invoice #	
Purchaser	
P.O. #	
Tag #	
Submitted By	

SL-11084 PG1

Rev 4/98

### SMALL SYSTEMS MINI-MATE 2 3-TON SPLIT SYSTEM ENGINEERING SPECIFICATION SHEET

Project Name: WAUBONSEE COLLEGE - HENNING Date:

Date: Reference No.: Q01144080 Submitted By:

Model Number: MMD36E-P00D0 Qty: 1 Condensing Model Number: PFH037A-YL3 Qty: 1

#### ELECTRICAL SUPPLY REQUIREMENTS

Module: 208/230 Volts, 1-Phase, 60 Hertz, 2.8 Full Load Amps, 3.5 Wire Sizing Amps & 15A OPD Condensing Module: 208/230 Volt, 3 Phase, 60 Hertz, 12.8 Full Load Amps, 15.7 Wire Sizing Amps & 25A OPD

#### NET CAPACITY DATA

- 72°F DB -- 60°F WB
- 50% RH
- Total High Speed: 33,400 btu
- Low Speed: 32,900 btu
- Sensible High Speed: 27,800 btu Low Speed: 25,200 btu

#### **EVAPORATOR FAN**

- Fan Motor Horsepower: 0.5 (0.3 kW)
- Direct Drive Motor
- Air Volume High Speed: 1250 CFM
- Low Speed: 1000 CFM
- External Static Pressure: 0.3 Inches of Water

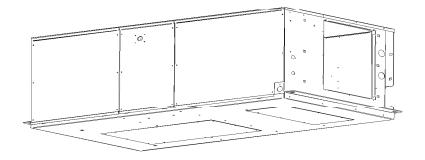
#### CONDENSING SECTION

- Design Ambient: 95°F to (-30°F)
- Outdoor Lee-Temp Propeller Condensing Unit
- Hot Gas Bypass

#### **OPTIONAL EQUIPMENT**

- Sweat Adapter Kit
- Filter Box with 4" 20% Filters
- Disconnect Switch (MMD36E Only)
- Leak Detection Sensor

# SMALL SYSTEMS 2-ton and 3-ton MINI-MATE2 DIRECT EXPANSION FAN/COIL MODULE



#### STANDARD FEATURES

- **EVAPORATOR COIL** Constructed of copper tubes in a staggered tube pattern. Tubes are expanded into continuous high efficiency aluminum lance type fins. Coil is set in a stainless steel condensate drain pan, with float switch for unit shutdown.
- **REFRIGERATION SYSTEM** Single refrigeration circuit, includes a liquid line filter drier, externally equalized expansion valve, and a quick-connect female coupling on both the suction and liquid lines. Each female coupling is provided with an access valve connection. The module is precharged with refrigerant and sealed.
- FAN ASSEMBLY Centrifugal type, double width, double inlet, with a direct drive 2-speed fan motor mounted to the blower housing and includes lifetime lubricated bearings.
- **CONTROLS** Microprocessor based design includes membrane key pad for setpoint and program control, unit on/off, and fan speed mounted in a decorative wall box for remote mounting.
- **CABINET AND CHASSIS** Constructed of galvanized steel for strength and corrosion resistance with thermal/acoustical insulation to reduce sound levels and prevent condensation. Removable panels allow access to the electric panel or refrigeration components for service or maintenance. Vibration isolators are provided with the chassis for mounting.

# SMALL SYSTEMS

### 2-ton and 3-ton MINI-MATE2

## DIRECT EXPANSION FAN/COIL MODULE

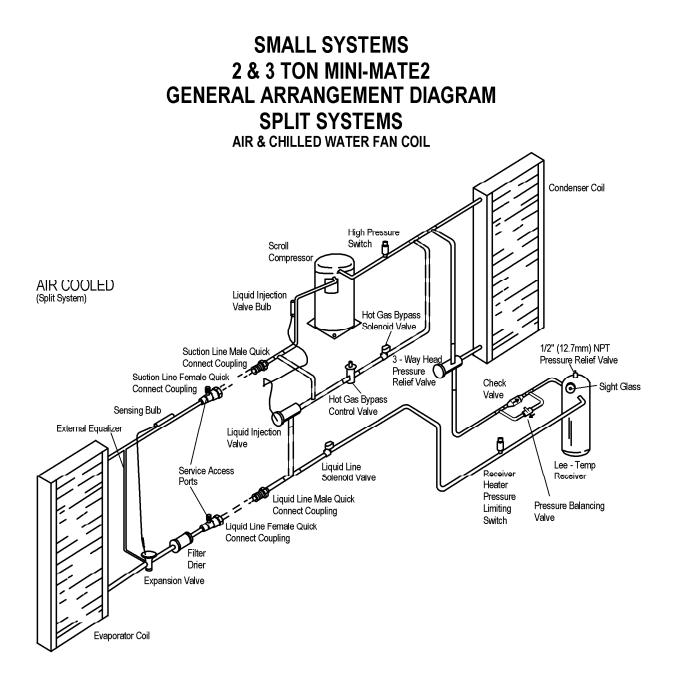
### **OPTIONAL FEATURES (Split DX Systems)**

UNIT DISCONNECT SWITCH consists of a "non-locking type", non-automatic molded case circuit interrupter mounted inside the unit.

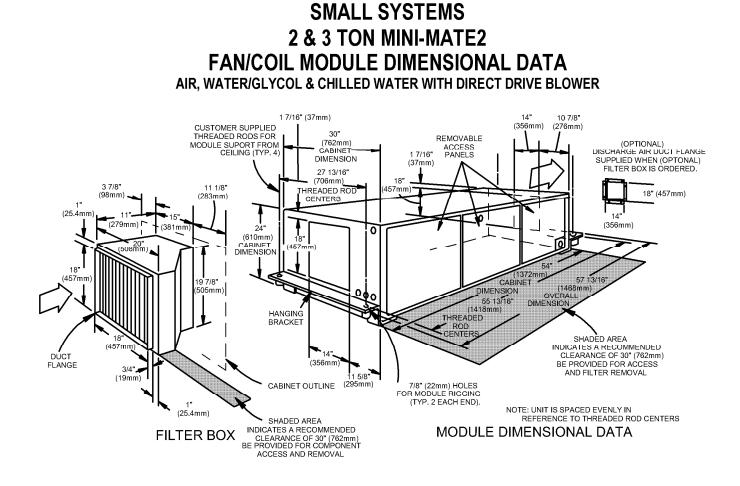
### SHIP LOOSE OPTIONS

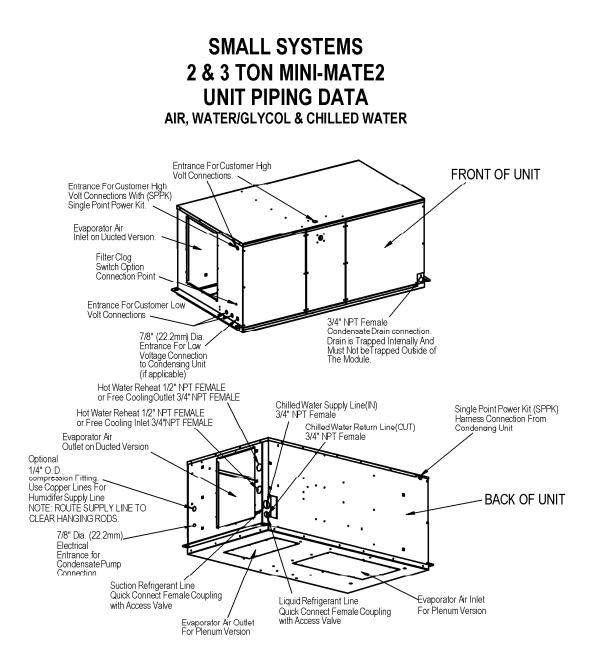
- FILTER BOX is constructed of galvanized steel, supplied with a nominal 16"(406mm) x 20"(508 mm) x 4" (102 mm) deep pleated filter with a minimum efficiency rating of 20% (based on ASHRAE 52.1). The box is provided with a <sup>3</sup>/<sub>4</sub>" (19 mm) duct flange. The filter is accessible via a hinged access door, without shutting the unit down. The filter box option also includes a <sup>3</sup>/<sub>4</sub>" (19 mm) discharge air duct collar.
- **SWEAT ADAPTER KIT** Contains two suction and two liquid compatible fittings that allow field-supplied interconnecting refrigerant lines to be used. See installation, operation and maintenance manual for maximum recommended installed distances.

LEAK DETECTION SENSOR

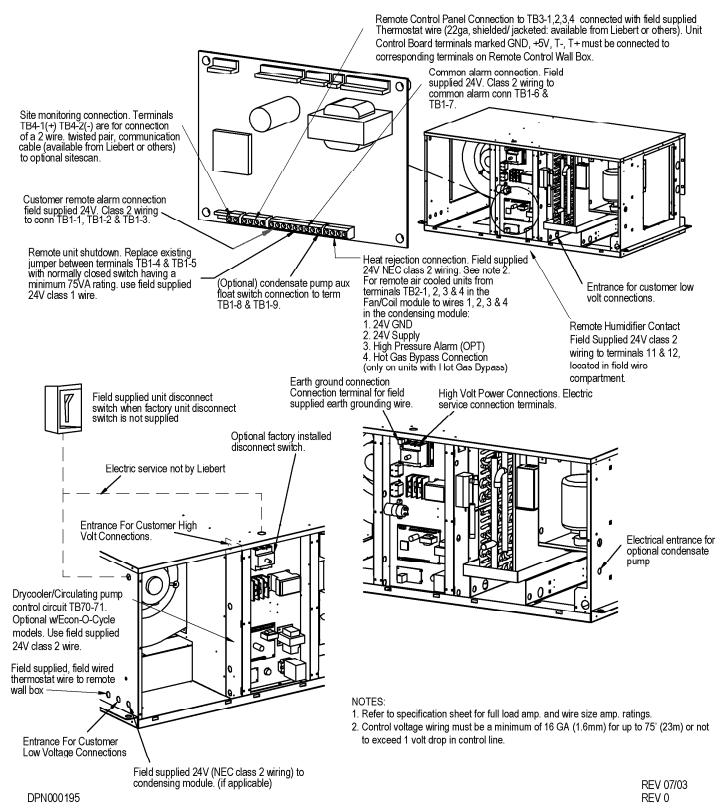


\* Field piping refers to the use of hard piping using sweat adapter kit or precharged line set. FACTORY PIPING





## SMALL SYSTEMS 2 & 3 TON MINI-MATE2 ELECTRICAL FIELD CONNECTIONS



## REMOTE CONTROL AND MONITORING WALL BOX

STANDARD SMALL SYSTEMS MICROPROCESSOR CONTROL

Liebert	

### GENERAL

**BUTTON CONTROL** allows full function modification of all running parameters. The 8 key membrane keypad includes on/off, fan speed, menu, alarm silence, increase, decrease, escape & enter.

DISPLAY A 2 line x 16 character LCD which displays all monitoring, control, alarm, and diagnostic information.

ALARMS are displayed on the LCD display with audible alarm.

COMMON ALARM connections are provided for remote annunciation of unit alarms (compatible with SITE SCAN).

### STANDARD ALARMS

**TEMPERATURE** high and low thresholds are programmable between 35 °F and 95 °F (1.6 °C and 32.2 °C). The alarm indicates excessive high or low room air temperature.

**HUMIDITY** high and low thresholds are programmable between 15% RH and 85% RH. The alarm indicates excessive high or low room air humidity.

HIGH HEAD Indicates a head pressure above factory preset point, and provides compressor cutout.

SHORT CYCLE ALARM Indicates the compressor has turned off-on-off at least 10 times in a one hour period.

LOSS OF POWER Indicates that a power interruption has occurred.

HIGH WATER ALARM Indicates high water level in condensate pan, and shuts down unit.

### **OPTIONAL ALARMS**

The following alarms are available when the appropriate options are included with the unit. A maximum of two(2) alarms from the list below.

Change Filters Indicates that the pressure drop across the filters has exceeded the pre-set level.

Humidifier Problem Indicates excessive high water levels in the humidifier canister.

Water Detected Indicates that water has been detected at a customer specified location.

Smoke Detected Indicates that smoke has been detected, and unit shutdown.

### FEATURES OF THE MONITOR

 $\label{eq:monitor} \textbf{MONITOR} \ \ \textbf{Room conditions, operating status, alarms.}$ 

**SET-UP** Password protected programming of various time delays and unit configurations.

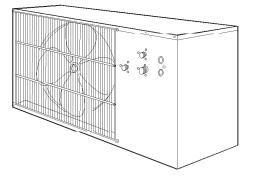
SETPOINT Password protected programming of operational setpoints/alarms.

5 DAY/ 2 DAY PROGRAMMABILITY 2 changes per day for temperature and humidity control setpoints.

**TEMPERATURE AND HUMIDITY SENSOR CALIBRATION** can be adjusted from ±5 °F/±10% RH to match local measuring device.

DPN000178

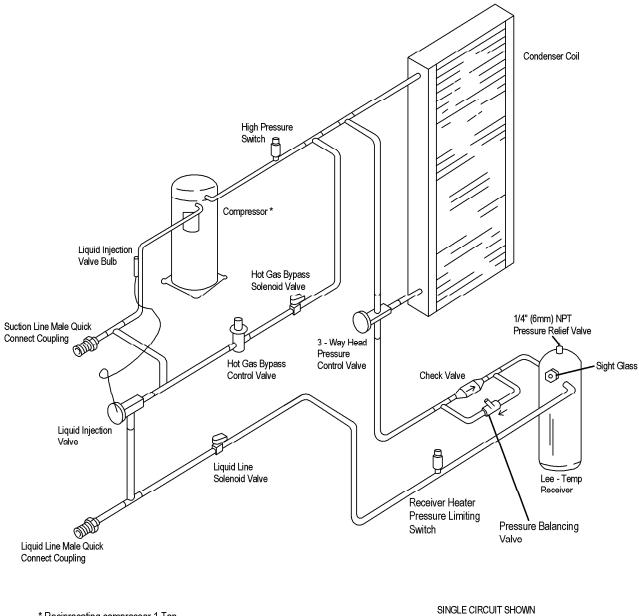
## **PROP FAN CONDENSING MODULES**



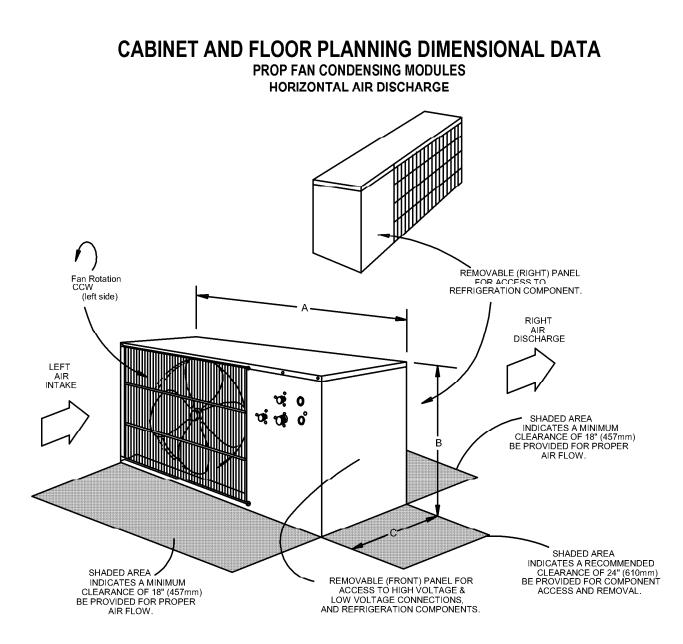
#### STANDARD FEATURES

- **COMPRESSOR** The 1½ 8 ton PFH condensing units shall have a compliant scroll compressor with a suction gas cooled motor, vibration isolators, thermal overloads, internal centrifugal oil pump for forced feed lubrication, a maximum operating speed of 3500 RPM @ 60 HZ (2900 @ 50 HZ). The 1 ton PFH condensing unit shall have a reciprocating hermetic compressor. The 8 ton PFH is a dual compressor design with 3 ton and 5 ton compressors.
- **CONDENSER COIL** Constructed of copper tubes in a staggered tube pattern. Tubes are expanded into continuous high efficiency aluminum plate type fins. Coil is set in a drain pan for condenser coil washdown.
- **REFRIGERATION SYSTEM** Single refrigeration circuit, includes, suction and liquid line quick connect male couplings. The module is precharged with refrigerant and sealed. The 8 ton PFH includes two refrigeration circuits.
- HOT GAS BYPASS Factory piped hot gas solenoid valve and pressure regulating valve work in conjunction with a thermostatic liquid injection valve. This system allows operation down to zero load on the evaporating (indoor) module. Both circuits on the 8 ton model receive HGBP.
- **FAN ASSEMBLY** Consists of propeller type blades, constructed of zinc plated steel or aluminum, secured to the motor shaft by a heavy duty hub with set screws. Direct drive fan motors are provided with rain slingers, lifetime lubricated bearings, and internal overload protection.
- **CABINET AND CHASSIS** Designed for outdoor use with either roof or ground level mounting. The condensing module is constructed of galvanized and galvaneal painted steel for corrosion resistance. Both inlet and outlet air grilles are heavy duty steel with a durable P.V.C. coating. Removable exterior panels allow access to the electric panel or refrigeration components for service or maintenance.
- HEAD PRESSURE CONTROL A Liebert Lee-Temp control system is furnished with each refrigeration circuit and consists of an insulated heated refrigerant receiver with sightglass, pressure relief valve, pressure balancing valve, check valve, and head pressure operated 3-way valve. This system allows operation at ambient conditions as low as -30 °F (-34 °C).

## GENERAL PIPING ARRANGEMENT PROP FAN CONDENSING MODULE



\* Reciprocating compressor 1 Ton. Scroll compressor 1 1/2 - 8 Tons.

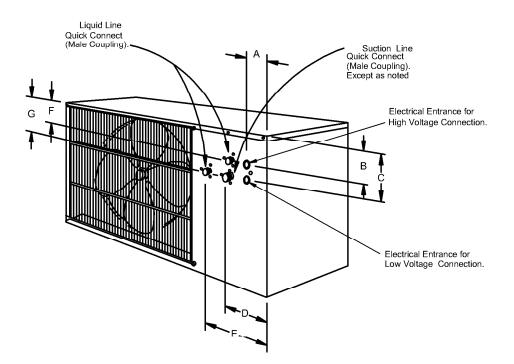


MODEL	IUMBERS	DIME	SIONAL DATA IN	MODULE WEIGHT		
60 HZ	50HZ	A	В	С	lbs. (kg) net	
PFH014A-L	PFH013A-L					
PFH020A-L	PFH019A-L	40 (1016)	23 1/2 (597)	18 (457)	200 (91)	
PFH027A-L	PFH026A-L					
PFH027A-H	PFH026A-H	48 (1219)	31 (787)	18 (457)	241 (109)	
PFHZ27A-L	PFHZ26A-L					
► PFH037A-L	PFH036A-L					
PFH042A-L	PFH041A-L					
PFH037A-H	PFH036A-H	-				-
PFHZ37A-L	PFHZ36A-L					18 (457) 351 (159)
PFH042A-H	PFH041A-H	53 (1343)	36 1/4 (918)	18 (457)	36 1/4 (918) 18 (457) 351 (159	
PFIIZ42A-L	PFIIZ41A-L					
PFH067A-L	PFH066A-L					

DPN000130

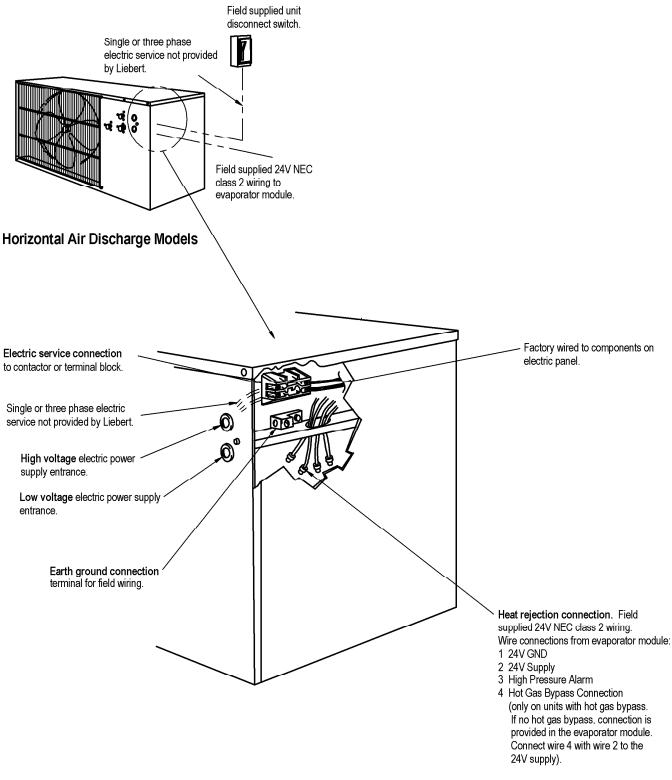
# PIPING AND ELECTRICAL CONNECTIONS

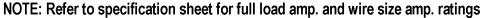
HORIZONTAL AIR DISCHARGE



ſ		MODEL	ELECTRICAL CONNECTIONS IN. (mm)			PIPING CONNECTIONS IN. (mm)										
		60 HZ	50 HZ	A	В	С	D	E	F	G	1					
		PFH014A- L	PFH013A- L	2 1/4 5 1/4 (57) (133)												
[		PFH020A- L	PFH019A- L			7 3/4 (197)	8 3/4 (222)	-	5 (127)	7 1/4 (184)						
		PFH027A- L	PFH026A- L		(37) (133)											
[		PFH027A- H	PFH026A- H	2 (51)	2 5 3/4 (51) (140)											
[		PFHZ27A- L	PFHZ26A- L				8 1/2	4 3/4	6 3/4	-	8 1/2	◀──				
_	♠	PFH037A- L	PFH036A- L			(51)	(146)	(216)	(121)	(171)		(216)				
[		PFH042A- L	PFH041A- L													
		PFH037A- H	PFH036A- H	2 (51)												1
		PFHZ37A- L	PFHZ36A- L				6	8 1/2	4 3/4	7.0/4		8 1/2				
		PFH042A- H	PFH041A- H				(216)	(121)	7 3/4 (197)	-	(216)					
		PFHZ42A- L	PFHZ41A- L													
[		PFH067A- L	PFH066A- L													

### ELECTRICAL FIELD CONNECTIONS 1 – 5 TON PROP FAN CONDENSING MODULE





DPN000134